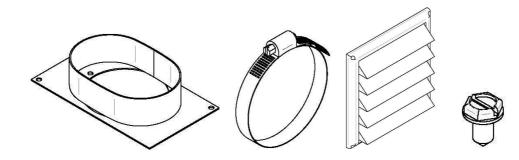


PEDESTAL WOOD STOVE FRESH AIR INTAKE KIT OA10500

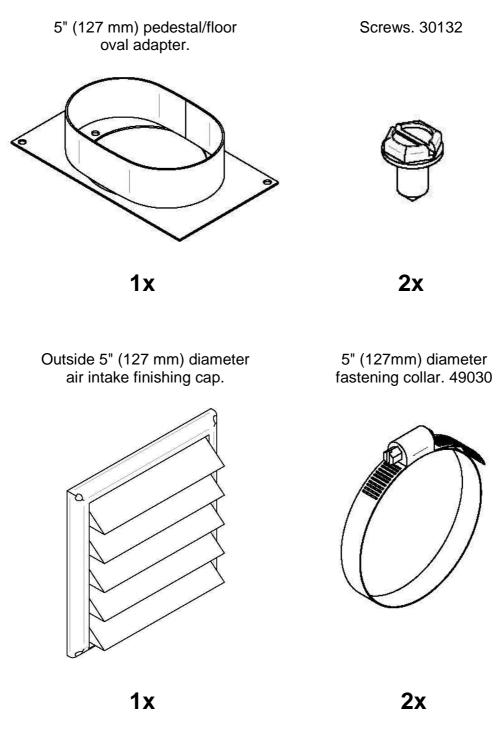
INSTALLATION INSTRUCTIONS



Stove Builder International inc. 250, rue de Copenhague Saint-Augustin-de-Desmaures Quebec, Canada G3A 2H3

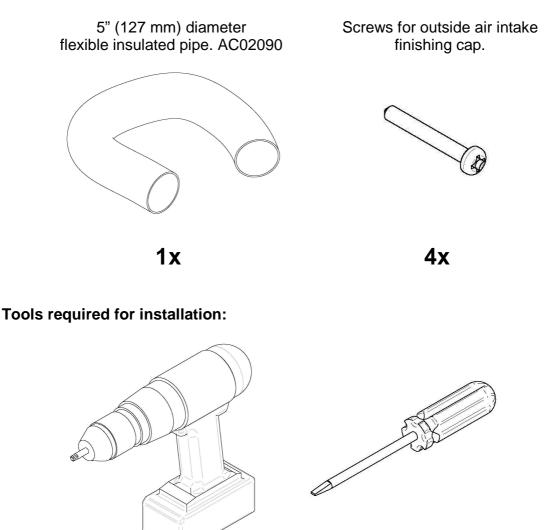
Printed in Canada

45123A 11-09-2015



This pedestal wood stove fresh air intake kit contains the following parts:

Other required parts (not included):



Powered driver

Flat head screwdriver

Note:

5" flexible insulated pipe is not included because the length of pipe needed may vary from an installation to another. A 5" (127mm) diameter X 4' (1.2 m) flexible insulated pipe is available under part #AC02090.

WARNING: TERMINATION MUST BE INSTALLED OUTSIDE OF THE BUILDING.

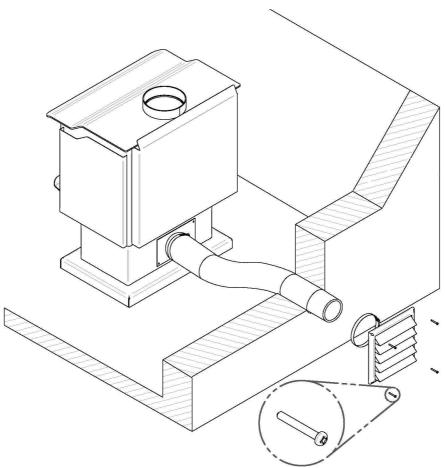
Installation

When combustion air is taken from outside, you can bring it directly to the pedestal or near the unit. In the second configuration we recommend that the distance between the air intake and the pedestal does not exceed 5' (1.52 m).

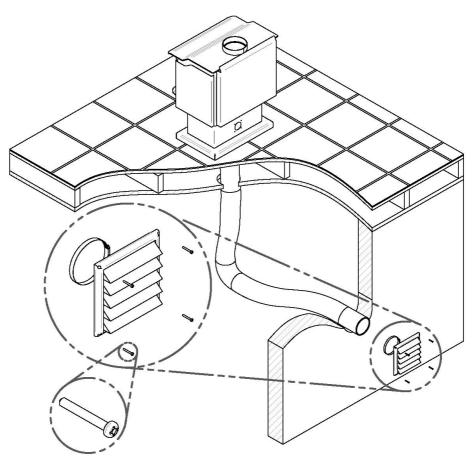
Here are four typical methods to bring fresh air into the unit. Only one method may apply to your unit. Images are for reference only; your appliance may differ from those shown.

A Installation of fresh air intake kit from the wall to the back of the

pedestal

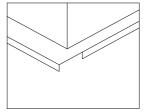


B Installation of fresh air intake kit from the floor to the base of the pedestal

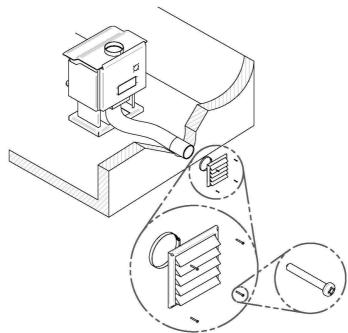


Note:

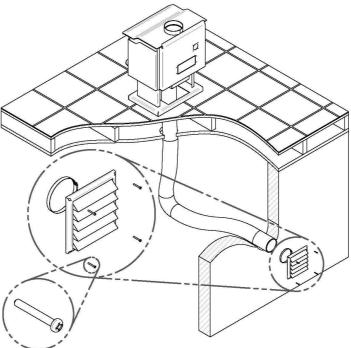
When using configuration A or B: make sure that there are no gaps between the pedestal base and the flooring. If any, they should be sealed with extra insulation. This is especially important with models where the pedestal flanges are open at the base of the pedestal, as shown on this figure.



C Installation of fresh air intake kit from the wall to the inside of the pedestal



D Installation of fresh air intake kit from the floor to the inside of the pedestal



Periodically inspect the fresh air intake kit to make sure it is not obstructed. One evident sign of air restriction or obstruction is to see smothering effect when burning kindling with the door closed.